

Edgewood strives to be Uniquely better.


Edgewood's brand promise is borne by the notion that even in situations when most things are equal, there is still opportunity to make a positive difference.



entrance systems

Debris Trap™ Tile	5
Debris Trap™ Everest	6
Debris Trap™ Supreme	7
Debris Trap™ Extreme	8
Debris Trap™ Tundra	9
Debris Trap™ Roll	10
Debris Trap™ Brush	10
3M™ Nomad™ Extreme Traffic Z-Web Unbacked Scraper Matting 9100	11
Base Grid Series GB-700	12
Base Tread Series GB-200	13
Base Tread Series GB-500	14
Base Mat Series MB-300	15
Base Mat Series MB-400	16
Base Mat-Tray Series MB-1000	17
Base Grille Series 800 Stainless Steel	18
heavy traffic	
3M™ Nomad™ Heavy Traffic Carpet Matting 8850	20
Everest	21
Supreme Knob™	22-23
Supreme Diagonal Tile	23
Supreme Knob™ Tile	24
3M™ Nomad™ Heavy Traffic Scraper 8100 Unbacked/8150 Backed	24
Gritstop Fingermat™	25
Tundra/Tundra Plus	25
medium traffic	
3M™ Nomad™ Medium Traffic Backed Scraper Matting 6050	27
3M™ Nomad™ Medium Traffic Backed Z-Web Scraper Matting 6250	
Chaparral Tile.	28
Palliser	
Rainier™	
Premium Knob™	
Premium Knob™ HD	
Premium Rib	
Astro-Turf	34
Scraper Mat	34
light traffic	
Style-Point™	36
Herringbone	37
Twin Rib	
Poly-Tuff TM	38





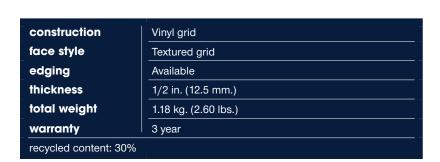
Debris Trap™ Tile





EASY TO INSTALL AND CUSTOMIZE, THIS IS A HIGHLY DURABLE, HIGH PERFORMANCE PRODUCT


- Superior water and soil containment.
- Dimensionally stable.
- Extremely durable.
- Easy to assemble and cost effective.
- Recessed/surface mount.
- Dirt and moisture fall below traffic level.
- Aluminum mat dividers and ramp available for large area coverage.












size	part code
11 5/8 in. x 17 5/8 in.	DTICC1218
accessories available 3/4 in. Aluminum mat divider 2 3/8 in. Aluminum ramp 4 1/4 in. Vinyl heavy duty edge	DIV001212 RMP000312 SRV220412
	CC = Colour number



Debris Trap™ Everest







- Heavy duty matting.
- Can be surface mounted with edging or installed into recessed wells.
- Grid shape allows dirt and water to fall below walking surface to reduce the re-tracking of debris.
- Everest inserts are durable and clean footwear throughly.
- Appearance of high-end carpet.
- Designed for 1/2 in. recessed wells.





















construction
face style
edging
thickness
total weight
warranty

Vinyl grid tile with Everest inserts
Omni pattern

Available


11/16 in. (17.5 mm.) Fits 1/2 in. recess

1.10 kg. (2.42 lbs.)

2 year

recycled content: 25%

size	part code
11 5/8 in. x 17 5/8 in.	DTECC1218
accessories available	
3/4 in. Aluminum mat divider	DIV001212
2 3/8 in. Aluminum ramp	RMP000312
4 1/4 in. Vinyl heavy duty edge	SRV220412
1 ft. x 1.5 ft. Rip n' Replace system	DCECC1218
	CC = Colour number



Debris Trap™ Supreme







#28 BLACK GOLD
























KNOB INSERTS

ENJOY OUTSTANDING WATER AND SOIL CONTAINMENT OF RECESSED MATTING COUPLED WITH SUPREME

- Allows dirt and moisture to fall below traffic level until it can be removed.
- Protection from slips and falls.
- Match inserts to your interior needs.
- Protection against costly dirt clean-up and moisture.
- Recessed/surface mount.
- Dividers available.
- Designed for 1/2 in. recessed wells.

construction	Vinyl grid tile with Supreme Knob™ inserts	
face style	Berber (hobnail)	
edging	Available	
thickness	11/16 in. (17.5 mm.) Fits 1/2 in. recess	
total weight	1.12 kg. (2.46 lbs.)	
warranty	2 year	
recycled content: 25%		

size	part code
11 5/8 in. x 17 5/8 in.	DTSCC1218
accessories available	
3/4 in. Aluminum mat divider	DIV001212
2 3/8 in. Aluminum ramp	RMP000312
4 1/4 in. Vinyl heavy duty edge	SRV220412
1 ft. x 1.5 ft. Rip n' Replace system	DCSCC1218
(Custom sizes available)	CC = Colour number



Debris Trap™ Extreme





INDOOR HEAVY TRAFFIC SCRAPER/WIPER

- Perfect for vestibules, recessed wells and heavy traffic entrances.
- Effectively remove dirt and moisture from traffic.
- Can be surface mounted with edging or installed into recessed wells.
- Grid shape allows dirt and water to fall below walking surface to reduce the re-tracking of debris.
- Designed for 1/2 in. recessed wells.










construction	Vinyl grid tile with 3M-8850 inserts
face style	Level loop
edging	Available
thickness	11/16 in. (17.5 mm.) Fits 1/2 in. recess
total weight	1.12 kg. (2.46 lbs.)
warranty	2 year
recycled content: 25%	

size	part code
11 5/8 in. x 17 5/8 in.	DXTCC1218
accessories available	
3/4 in. Aluminum mat divider	DIV001212
2 3/8 in. Aluminum ramp	RMP000312
4 1/4 in. Vinyl heavy duty edge	SRV220412
1 ft. x 1.5 ft. Rip n' Replace system	DCXCC1218
	CC = Colour number



Debris Trap™ Tundra






WIPER/SCRAPER MATTING INSERTS THAT EFFECTIVELY REMOVE DIRT AND MOISTURE

- Can be surface mounted with edging or installed into recessed wells.
- Dirt and water falls below walking surface to reduce the re-tracking of debris.
- Designed for 1/2 in. recessed wells.









construction	Vinyl grid tile with Tundra inserts	
face style	Tufted grass	
edging	Available	
thickness	11/16 in. (17.5 mm.) Fits 1/2 in. recess	
total weight	1.06 kg. (2.32 lbs.)	
warranty	2 year	
recycled content: 26		

size	part code
11 5/8 in. x 17 5/8 in.	DTTCC1218
accessories available	
3/4 in. Aluminum mat divider 2 3/8 in. Aluminum ramp 4 1/4 in. Vinyl heavy duty edge	DIV001212 RMP000312 SRV220412
	CC = Colour number

Debris Trap™ Roll



AVAILABLE IN A ROLL, THIS HIGH PERFORMANCE PRODUCT IS A GREAT CHOICE FOR RECESSED WELL APPLICATIONS

- Superior water and soil containment.
- Protection from slips and falls.
- Protection against costly dirt and moisture clean-up.
- Allows dirt and moisture to fall below traffic level.
- Recessed wells or as an indoor/outdoor walk-off mat.
- Dividers available.









size	part code	
2 ft. (0.6 m.) Roll*/cut	DTRCC0200	
3 ft. (0.9 m.) Roll*/cut	DTRCC0300	
4 ft. (1.2 m.) Roll*/cut	DTRCC0400	
accessories available		
3/4 in. Aluminum mat divider	DIV001212	
2 3/8 in. Aluminum ramp	RMP000312	
4 1/4 in. Vinyl heavy duty edge	SRV220412	
*Roll lengths 33 ft. (10 m.) +/-, CC = Colour number		


Debris Trap™ Brush





INDOOR HEAVY TRAFFIC SCRAPER

- Perfect for vestibules, recessed wells, heavy traffic entrances.
- Insert provides the ultimate in heavy debris and snow removal.
- Aggressive brushes scrape footwear while the tile allows moisture and debris to fall below, keeping floors clean for longer.
- Designed for 1/2 in. recessed wells.







size	part code
11 5/8 in. x 17 5/8 in.	DTB221218
accessories available	
3/4 in. Aluminum mat divider	DIV001212
2 3/8 in. Aluminum ramp	RMP000312
4 1/4 in. Vinyl heavy duty edge	SRV220412

measurements for recessed well mats

ESSENTIAL INFORMATION FOR QUOTES:

- The depth, width and length of the well. Also provide the door location in relation to the width or length.
- 2. Type of upper surface finish required (Examples: standard carpet slats, serrated aluminum, grit-top vinyl slats).
- 3. Colour of insert.
- 4. Type of finish on the aluminum (Examples: mill finish, clear anodized, bronze).
- 5. Additional features required:
 - outside framing
 - pan and/or drain
 - spacers



additional tips

For slat style recessed well matting, the traffic flow is perpendicular to the direction of the slats.

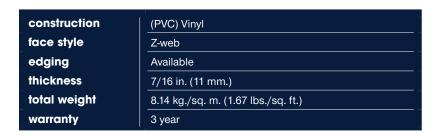
Measure corner to corner to determine how square the well is.


Custom designed recessed well mats require special drawings in addition to installation considerations.

3M[™] Nomad[™] Extreme Traffic Z-Web Unbacked Scraper Matting 9100

RECESSED WELLS OR AS AN INDOOR/OUTDOOR WALK-OFF MAT.

- Peaked edge design provides a skid-resistant surface while scraping dirt and debris from shoes.
- Allows dirt and moisture to fall through the mat, preventing the debris from being tracked into the building and making cleaning easier.
- Provides excellent support for light wheeled traffic such as shopping carts and wheelchairs.
- Borders available as an add-on.











size	part code
2 ft. (0.6 m.) Roll*/cut	3M910CC0200**
3 ft. (0.9 m.) Roll*/cut	3M910CC0300
*Roll length 50 ft. (15.2 m.) +/- **2 ft. wide roll only available in grey	
(Custom sizes available)	CC = Colour number

Base Grid Series GB-700



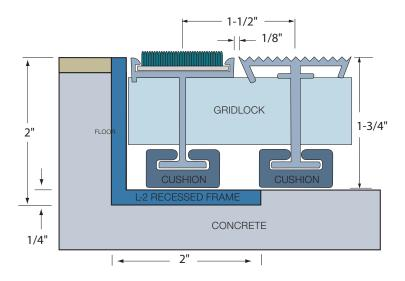
FOR HEAVY TRAFFIC AREAS

- · Our strongest entrance system.
- Strong 1-3/4 in. deep I-beam cross section.
- Helps keep buildings clean.
- Ideal for heavy foot and cart traffic.
- Use indoors and out.
- Versatile in most recessed well applications.
- An aluminum cross member gridlock keeps the grid in place while vinyl footers cushion foot and cart traffic.

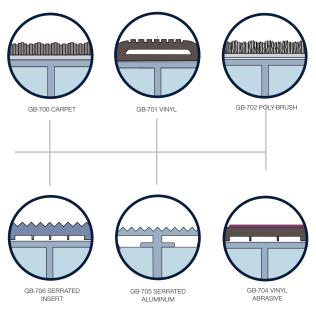


1-3/4 in. I-beam base grid

The most rugged & durable entrance protection system in our product line.



Recessed application includes optional 2" x 2" x 1/4" aluminum frame.







Base Tread Series GB-200

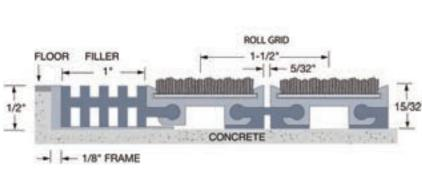


PROVIDES A BARRIER AGAINST MUD, DIRT AND SOILAGE. FOR MEDIUM TRAFFIC AREAS

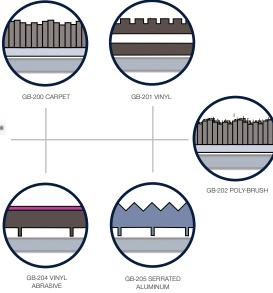
- Smooth surface for less wheel bump.
- · Use indoors and out.
- Versatile in most recessed well applications.
- Rolling load of up to 750 lbs./wheel.
- The rugged aluminum framework assures dimensional stability and longevity, while the vinyl hinge allows the tread to be rolled up and moved for under-tread cleaning.
- 25% more surface wiping Area




1/2 in. Low-profile base tread



Recessed application requires use of an aluminum frame as illustrated above. The frame helps create a clean installation with well defined edges and corners. A solid 1/8 in. thick vinyl "T" profile footer runs the full width and length of each section and provides a low-impact cushion for all traffic.







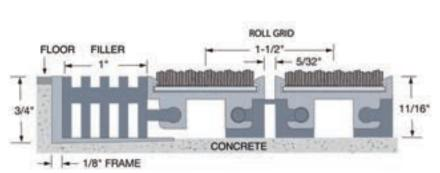
Base Tread Series GB-500



FOR MEDIUM TO HEAVY TRAFFIC AREAS

- Strongest tread
- 25% more surface wiping area.
- Smooth surface for less wheel bump.
- Use indoors and out.
- Versatile in most recessed well applications.
- Up to 1,000 lbs/wheel.
- 3/4 in. tread supports heavy foot and cart traffic.
- 3/4 in. aluminum framework assures dimensional stability and longevity.
- A vinyl hinge allows the tread to be rolled up and moved for under-tread cleaning.
- A solid 1/8 in. thick vinyl "T" profile footer runs the full width and length of each section and provides a low-impact cushion for all traffic.

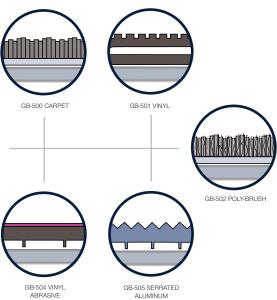
The most rugged & durable tread.



Recessed application requires use of aluminum frame illustrated above. The frame helps create a clean installation with well defined edges and corners.



3/4 in. mid-profile base tread



LEED	Possible LEED-NC credits; MR credit 4 (1-2 points); MR credit 5 (1-2 points); IEQ credit 5 (1 point)
construction thickness additional specs	6063-T6 Aluminum with various insert options 3/4 in. (19 mm.) Weather resistant vinyl hinges
warranty	2 year
recycled content: 49%	





Base Mat Series MB-300

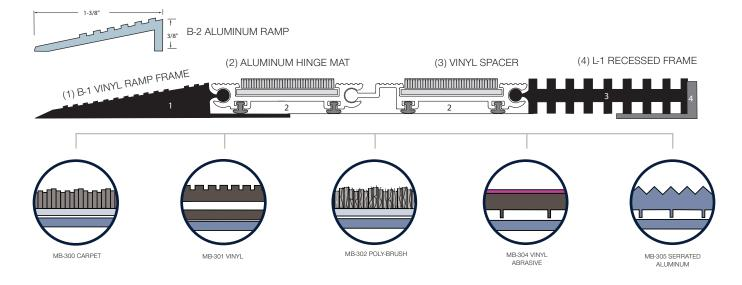
PEC C FRIENDLY RECYCLED CONTEN

FOR LIGHT TO MEDIUM TRAFFIC AREAS

- Dimensionally stable.
- Easy to roll-up for maintenance.
- Surface and recessed applications.
- Ideal for exterior and interior entryways, foyers, vestibules, etc.
- An economical barrier for mud, dirt and soil deposited by foot traffic.
- The mats feature aluminum hinged framework with cushioned supports at the bottom of each segment.



3/8 in. low-profile base mat



Base Mat system (see above) shows

- (1) tapered 2" x 3/8" vinyl ramp-spacer for surface applications
- (2) aluminum hinge mat 2" on centres
- (3) 2" x 3/8" spacer for recess applications
- (4) 1" x 7/16" aluminum frame for recess applications

Both vinyl spacers are available with and without under-mat tongues (illustrated on tapered ramp-spacer 1). A 1-3/8" x 3/8" aluminum ramp is available in place of vinyl ramp-spacer.

LEED	Possible LEED-NC credits; MR credit 4 (1-2 points); MR credit 5 (1-2 points); IEQ credit 5 (1 point)
construction thickness	6063-T52 Aluminum with various insert options Mat Only; 3/8 in. (9.5 mm.)
	Grid and frame (level base); 7/16 in. (11 mm.)
additional specs	Aluminum hinges
warranty	2 year
recycled content: 49%	





Base Mat Series MB-400

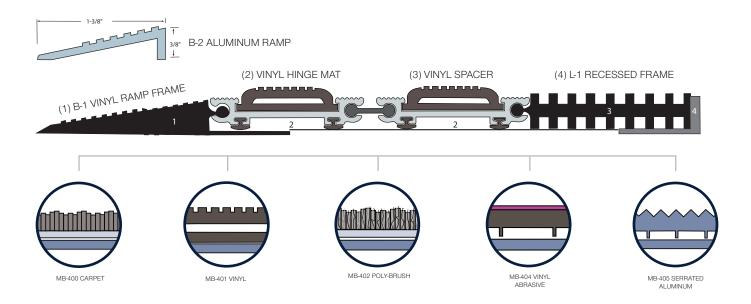
PECC FRIENDLY RECYCLED CONTEN

FOR LIGHT TO MEDIUM TRAFFIC AREAS

- Dimensionally stable, quiet vinyl hinge for roll-up ease during maintenance.
- Surface and recessed applications.
- Ideal for exterior and interior entryways, foyers and vestibules.
- An economical barrier for mud, dirt and soil deposited by foot traffic.
- The mats feature vinyl hinged framework with cushioned supports at the bottom of each segment.



3/8 in. low-profile base mat




Base Mat system (see above) shows

- (1) tapered 2" x 3/8" vinyl ramp-spacer for surface applications
- (2) vinyl hinge mat 2" on centres
- (3) 2" x 3/8" spacer for recess applications and
- (4) 1" x 7/16" aluminum frame for recess applications

Both vinyl spacers are available with and without under-mat tongues (illustrated on tapered ramp-spacer 1). A 1-3/8" x 3/8" aluminum ramp is available in place of vinyl ramp-spacer.

LEED	Possible LEED-NC credits; MR credit 4 (1-2 points); MR credit 5 (1-2 points); IEQ credit 5 (1 point)
construction thickness	6063-T52 Aluminum with various insert options
Inickness	Mat Only; 3/8 in. (9.5 mm.) Grid and frame (level base); 7/16 in. (11 mm.)
additional specs	Weather resistant vinyl hinges
warranty	2 year
recycled content: 49%	






Base Mat Series MB-1000

BASE MAT-TRAY HELPS KEEP SAND, MUD AND DIRT OUT OF COMMERCIAL BUILDINGS AND HOMES. FOR LIGHT TO MEDIUM TRAFFIC.


- Concentrates dirt and other foot traffic debris in the tray.
- Keeps soilage out of homes and buildings.
- Makes clean-up simple.
- Easy surface application.
- Attractive appearance compliments any entrance.
- Residential and commercial applications.
- Tray perimeter is a 2 in. ramp helps maintain sure footing (no vertical edge).
- Tray has flexible vinyl edging with 100% recycled rubber bottom.



Base Mat-Tray is attractive - built to last.



Base Mat-Tray collects tracked-in sand, dirt, etc.




Mat rolls up, leaves debris in tray.



Rubber tray concentrates debris for easy disposal.

5	size
2	2 ft. (0.6 m.) x 3 ft. (0.9 m.)
3	3 ft. (0.9 m.) x 4 ft. (1.2 m.)
2	4 ft. (1.2 m.) x 6 ft. (1.8 m.)
(Custom sizes available)






Base Grille Series 800 Stainless Steel

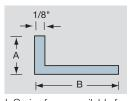


MAKE A STUNNING FIRST IMPRESSION IN BUILDING ENTRYWAYS WITH THE LOOK AND FEEL OF STAINLESS STEEL


- Long-lasting entrance system.
- Supports foot and cart traffic.
- Durable welded construction.
- Built to last, Base Grilles maintain a "like new" look through all four seasons and years of service.
- Surface beams and cross struts are robotically welded at each intersection to assure longevity.



9/8 in. Grille (SS-898) Frame: A=1-1/4 in. B=1-1/4 in. Recessed Application



L Series frame available for



3/8 in. Grille (SS-838) Frame: A=1/2 in. B=3/4 in.



5/8 in. Grille (SS-858) Frame: A=3/4 in. B=3/4 in.

LEED	MR credits 4.1, 4.2; EQ credit 5
construction	Stainless steel with support bars spaced 1" apart for maximum load capacity. Surface wires .093 in. (2.4 mm.) by 0.156 in. (4 mm.) with 0.70 in. (1.8 mm.) support bars spaced 1 in. (24 mm.) o.c. Spacing between rails shall be 0.140 in. (3.6 mm.)
thickness	3/8 in., 5/8 in., 1 1/8 in.
tread finish	Satin, stainless steel
warranty	5 year
recycled content: 90	


BASE STAINLESS STEEL GRILLES ENHANCE A BUILDINGS APPEARANCE

Base Grilles help keep buildings clean, reduce floor maintenance costs and provide an aesthetic touch to any building. Dirt and soilage drop through the voids and concentrate in the grille recess. Custodians simply lift a grille section and vacuum up dirt and debris. Grilles have lockdowns - removal and replacement are easy.

heavy traffic

Highly durable, these mats are aggressive at removing debris.

Designed for high traffic entryways that see between 400,000 – 1 million users per year, these matting solutions are recommended for hospitals, shopping centres, grocery stores, large schools and office towers.




3M™ Nomad™ Heavy Traffic Carpet Matting 8850



HEAVY-TRAFFIC INDOOR ENTRYWAY CARPET MATTING

- Combination scraper and carpet matting with crush-resistant polypropylene fibres to scrape, remove and hide loose dirt.
 Small nylon fibres wick away water.
- Random pattern provides an attractive look and allows sand, salt and dirt to blend in until it can be removed.
- · Resist fading and staining.
- Will not stain floor by preventing dirt and moisture from falling through the mat onto the floor underneath.
- Low profile allows foot, cart and wheelchair traffic to move easily over the mat.
- Excellent product to create logo inlays and designs promoting corporate facility branding.












size	part code
3 ft. (0.9 m.) Roll*/cut	3M885CC0300
4 ft. (1.2 m.) Roll*/cut	3M885CC0400
6 ft. (1.8 m.) Roll*/cut	3M885CC0600
*Roll length 60 ft. (18.2 m.) +, (Custom sizes available)	/- CC = Colour number





Everest

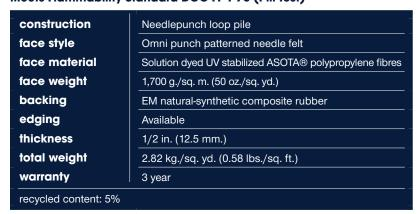




HEAVY DUTY CARPET MATTING

- Appearance of high-end carpet.
- Can be installed indoors as well as outdoors.
- Spike and skate resistant.
- Impervious to many chemicals such as caustic soda, chlorine, petroleum products, ice melters and salt.
- Available in rolls or custom cuts.
- Customize your entrance with your logo or tagline inlayed into your mat.

Passes C.G.S.B. Standards for Flammability (Pill Test) Meets Flammability Standard DOC-FF-1-70 (Pill Test)























size	part code
3.25 ft. (1 m.) Roll/cut	EVRCC1000
6.5 ft. (2 m.) Roll/cut	EVRCC2000
13 ft. (4 m.) Roll/cut	EVRCC4000
*Roll lengths 69 ft. (21 m.) +/- (Custom sizes & rolls available)	CC = Colour number



Supreme Knob™





STANDARD COLOURS









































size	part code
3.25 ft. (1 m.) Roll*/cut	SKNCC1000
6.5 ft. (2 m.) Roll*/cut	SKNCC2000
13 ft. (4 m.) Roll*/cut	SKNCC4000
*Roll lengths 75.5 ft. (23 m.) (Custom sizes available)	+/- CC = Colour number

THE ULTIMATE PERFORMANCE WITH THE LOOK OF QUIET SOPHISTICATION

- Can be installed indoors as well as outdoors.
- Spike and skate resistant.
- Impervious to many chemicals such as caustic soda, chlorine, petroleum products, ice melters and salts.
- Permanently anti-static and has enhanced UV stability.
- Mold and mildew resistant and can be cleaned by vacuuming, hosing or hot water extraction.
- Holds approximately 7 litres or 1.85 gallons of water per sq. yd.
- Edging, logo, seaming and bordering programs available.

Passes C.G.S.B. Standards for Flammability (Pill Test) Meets Flammability Standard DOC-FF-1-70 (Pill Test)

construction	Needlepunch loop pile
face style	Berber (hobnail)
face material	Solution dyed UV stabilized ASOTA® polypropylene fibres
face weight	1,790 g./sq. m. (53 oz./sq. yd.)
backing	EM natural-synthetic composite rubber
edging	Available
thickness	7/16 in. (11 mm.)
total weight	2.91 kg./sq. m. (0.60 lbs./sq. ft.)
warranty	3 year
recycled content: 5%	

Supreme Knob™ - continued

Placing your logo into your matting increases brand visibility and provides valuable brand recognition for your company. We can cut and place your company's logo onto any mat in any of the colours shown here.

LOGO COLOURS



FINE LINE COLOURS



Supreme Diagonal Tile

EXCELLENT CHOICE AS A MODULAR WIPER/SCRAPER MAT FOR HEAVY-TRAFFIC AREAS

- Spike and skate resistant.
- Impervious to many chemicals such as caustic soda, chlorine, petroleum products, ice melters and salts.
- Mold and mildew resistant and can be cleaned by vacuuming, hosing or hot water extraction.
- Holds approximately 7 litres or 1.85 gallons of water per sq. yd.
- · Dimensionality stable backing.







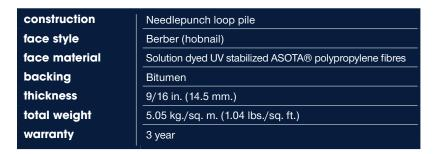


size	part code
0.5 m. x 0.5 m.	SDTCC5050
Sold in full cases only (12 per case)	
CC = Colour number	

Supreme Knob™ Tile

EXCELLENT CHOICE AS A MODULAR WIPER/SCRAPER MAT FOR HEAVY-TRAFFIC AREAS

- Spike and skate resistant.
- Impervious to many chemicals such as caustic soda, chlorine, petroleum products, ice melters and salts.
- Mold and mildew resistant and can be cleaned by vacuuming, hosing or hot water extraction.
- Holds approximately 7 litres or 1.85 gallons of water per sq. yd.
- Dimensionality stable backing.





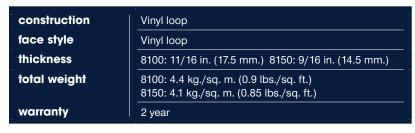
r

size	part code	
0.5 m. x 0.5 m.	SNTCC5050	
CC = Colour number	er Sold in full cases only (12 per case)	

3M™ Nomad™ Heavy Traffic Scraper 8100 Unbacked/ 8150 Backed

HEAVY-TRAFFIC SCRAPER MATTING

- Vinyl loops scrape dirt and moisture from shoes and trap them in the mat so it's not tracked into the building.
- Grease and oil resistant.
- Unique finish in a variety of popular colours.
- Entry mat outside/inside entrances or areas exposed to heavy, oily soils.
- Borders available.











* Only available in 8100 unbacked

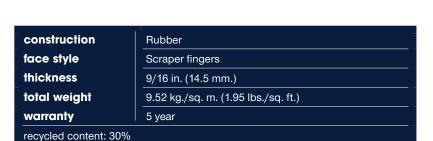
size	part code
3 ft. (0.9 m.) Roll*/cut	3M810CC0300/
	3M815CC0300
4 ft. (1.2 m.) Roll*/cut	3M810CC0400/
	3M815CC0400
*Roll length 100 ft. (30.5 m.)	
*Roll length 270 ft. (82.3 m.)	
(Custom sizes available)	CC = Colour number

Gritstop Fingermat™




EFFECTIVE IN HEAVY SOIL AND SNOW ENVIRONMENTS

- Beveled edges.
- · Medium to heavy traffic applications.
- Good UV and ozone resistance.
- Retains flexibility even in low temperatures.
- Excellent outdoor or vestibule matting.
- Borders available.







size	part code
24 in. x 32 in.	GFM222432
32 in. x 39 in.	GFM223239
36 in. x 60 in.	GFM223660
36 in. x 72 in.	GFM223672
(Custom sizes available)	

Tundra™ & Tundra™ Plus



AGGRESSIVE EXTERIOR OR VESTIBULE SCRAPER MATTING STOPS DEBRIS BEFORE IT ENTERS THE BUILDING

- Easy to clean and maintain.
- Works in harsh environments and heavy traffic applications.
- Perfect for industrial, commercial and institutional buildings.
- Dense tufted design minimizes resistance of wheeled traffic.
- Tundra features a flow-through backing for exterior use and requires no drying time. Tundra Plus has Aqua Block backing designed for interior use.











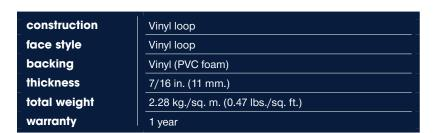
size	part code
3.25 ft. (1 m.) Roll*/cut	TRFCC1000/ TDICC1000
6.5 ft. (2 m.) Roll*/cut	TRFCC2000/ TDICC2000
Note: TRF = Tundra, TDI = Tundra Plus *Roll lengths 65.5 ft. (20 m.) +/-, CC = Colour number	




3M[™] NOMAD[™] Medium Traffic Backed Scraper Matting 6050

ENTRY MAT WHERE DIRT AND RE-TRACKING OF DIRT IS A PROBLEM

- Vinyl loops scrape dirt and moisture off shoes, allowing it to fall into the mat and not be tracked into the building.
- Performs even in extreme temperatures from -23°C (-10°F) to 65°C (150°F).
- Will not fade when exposed to sunlight and doesn't absorb water.
- Borders available.












size	part code	
3 ft. (0.9 m.) Roll*/cut	3M605CC0300	
4 ft. (1.2 m.) Roll*/cut	3M605CC0400	
*Roll Length 82 ft. (24.9 m.) +/-		
(Custom sizes available)	CC = Colour number	

3M[™] Nomad[™] Medium Traffic Backed Z-Web Scraper Matting 6250

DURABLE MEDIUM-TRAFFIC SCRAPER MATTING

- Provides a skid-resistant surface while scraping dirt and debris from shoes. The design also allows the mat to trap moisture more effectively.
- Will not stain the floor by preventing dirt and moisture from falling through.
- Interior entryway mat or mat to catch and contain spills.
- Not recommended for use in kitchens.
- Borders available.

construction	Vinyl Z-web
face style	Z-web
backing	Vinyl (PVC)
thickness	3/16 in. (5 mm)
total weight	4.20 kg./sq. m. (0.86 lbs./sq. ft.)
warranty	1 year





size	part code
3 ft. (0.9 m.) Roll*/cut	3M625250300
4 ft. (1.2 m.) Roll*/cut	3M625250400
*Roll length 50 ft. (15.3 m.) +/- (Custom sizes available)	



Chaparral Tile

DURABLE MATTING FOR LOBBIES, VESTIBULES, HALLWAYS AND MEDIUM TRAFFIC ENTRYWAYS.

- Medium traffic wiper/scraper matting.
- Excellent slip-resistant surface.
- Withstands commercial traffic.
- Blended colours complement almost any décor.



face construction	Tufted
face style	Level cut pile
face material	Polyamide (PA6)
face weight	830 g./sq. m. (24 oz./sq. yd.)
backing	Bitumen
edging	Available
thickness	5/16 in. (8.0 mm.)
total weight	3.91 kg./sq. m. (0.80 lbs./sq. ft.)
warranty	1 year







size	part code
0.5m x 0.5m	CPLCC5050
	CC = Colour number





Palliser

MEDIUM TRAFFIC MATTING FOR LOBBIES, HALLWAYS, ELEVATORS AND ENTRANCES.

- Appearance of carpet.
- Wear-resistant and slip-resistant.
- Easy to clean.
- Effective multi-directional cleaning of footwear.
- For use with castered chairs or on medium traffic commercial stairs.
- Available in rolls or custom cuts.













size	part code
3.25 ft. (1 m.) Roll/cut	PLRCC1000
6.5 ft. (2 m.) Roll/cut	PLRCC2000
*Roll lengths 82 ft. (25 m.) +/- (Custom sizes & rolls available)	CC = Colour number



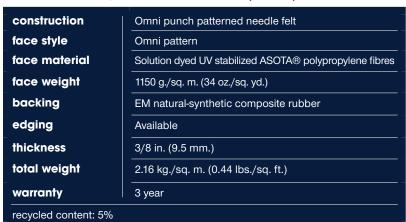
RainierTM




MEDIUM TRAFFIC, HEAVY-DUTY NEEDLEPUNCH MATTING FOR VESTIBULES AND LOBBIES.

- Appearance of high-end carpet.
- Mold and mildew resistant.
- Permanently anti-static with enhanced UV stability.
- Holds approximately 5.5 litres or 1.45 gallons of water per square yard.
- Can be installed indoors or outdoors.
- Available in rolls or custom cuts.

Passes C.G.S.B. Standards for Flammability (Pill Test) Meets Flammability Standard DOC-FF-1-70 (Pill Test)













size	part code
3.25 ft. (1 m.) Roll/cut	RNRCC1000
6.5 ft. (2 m.) Roll/cut	RNRCC2000
13 ft. (4 m.) Roll/cut	RNRCC4000
*Roll lengths 82 ft. (25 m.) +/- (Custom sizes & rolls available)	CC = Colour number



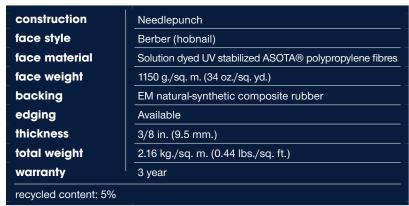
Premium Knob™




SUPERIOR DESIGN PROVIDES MULTIDIRECTIONAL PROTECTION. IDEAL FOR THE DEMANDS OF MEDIUM TO HIGH TRAFFIC AREAS

- Can be installed indoors as well as outdoors.
- Impervious to many chemicals such as caustic soda, chlorine, petroleum products, ice melters and salt.
- Permanently anti-static and has enhanced UV stability.
- Mold and mildew resistant and can be cleaned by vacuuming, hosing or hot water extraction.
- Holds approximately 5.5 litres or 1.45 gallons of water per sq. yd.
- Edging and seaming programs available.

Passes C.G.S.B. Standards for Flammability (Pill Test) Meets Flammability Standard DOC-FF-1-70 (Pill Test)



















size	part code
3.25 ft. (1 m.) Roll*/cut	PKNCC1000
6.5 ft. (2 m.) Roll*/cut	PKNCC2000
13 ft. (4 m.) Roll*/cut	PKNCC4000
*Roll length 69 ft. (21 m.) +/- (Custom sizes available)	CC = Colour number



Premium Knob™ HD




HEAVY DUTY WIPER/SCRAPER MATTING

- For indoor applications.
- Impervious to many chemicals such as caustic soda, chlorine, petroleum products, ice melters and salt.
- Strong PVC backing makes this a good choice where traffic demands extra durability in a matting product.
- Permanently antistatic and has enhanced UV stability.
- Mold and mildew resistant and can be cleaned by vacuuming, hosing or hot water extraction.
- Holds approximately 5.5 litres or 1.45 gallons of water per sq. yd.
- Medium to heavy duty traffic applications.



construction	Needlepunch
face style	Berber (hobnail)
face weight	1150 g./sq m. (34 oz./sq. yd.)
backing	Vinyl (PVC)
edging	Available
thickness	3/8 in. (9.5 mm.)
total weight	3.60 kg./sq. m. (0.74 lbs./sq. ft.)
warranty	3 year
recycled content: 5%	





size	part code
3.25 ft. (1 m.) Roll*/cut	PKNCC1000
6.5 ft. (2 m.) Roll*/cut	PKNCC2000
*Roll length 82 ft. (25 m.) +/- (Custom sizes available)	CC = Colour number



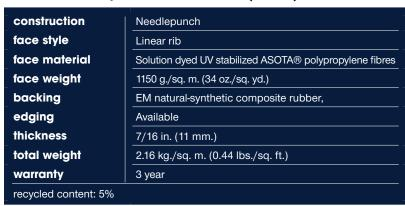
Premium Rib™




DESIGNED TO PROVIDE MULTIDIRECTIONAL PROTECTION

- Use where traffic demands increased debris holding capacity.
- Can be installed indoors as well as outdoors.
- Impervious to many chemicals such as caustic soda, chlorine, petroleum products, ice melters and salt.
- Permanently antistatic and has enhanced UV stability.
- Mold and mildew resistant and can be cleaned by vacuuming, hosing or hot water extraction.
- Holds approximately 5.5 litres or 1.45 gallons of water per sq. yd.
- Seaming programs available.

Passes C.G.S.B. Standards for Flammability (Pill Test) Meets Flammability Standard DOC-FF-1-70 (Pill Test)







size	part code	
3 ft. (1 m.) Roll*/cut	PRI201000	
6.5 ft. (2 m.) Roll*/cut	PRI202000	
13 ft. (4 m.) Roll*/cut	PRI204000	
*Roll length 69 ft. (21 m.) +/- (Custom sizes available) Available in Charcoal (20) only		

Astro-Turf

MATTING FOR OUTDOORS, VESTIBULES AND HEAVY SOIL AREAS

- Aggressive mat scrapes and removes dirt and debris, trapping it below the surface.
- Medium to heavy traffic applications.



construction	Extruded
face style	Scraper tufts
face material	Polyethylene
backing	Poly-scrim
edging	Available
thickness	19 mm (3/4 in.)
total weight	3.18 kg/sq. m. (0.65 lbs/sq. ft.)
warranty	1 year



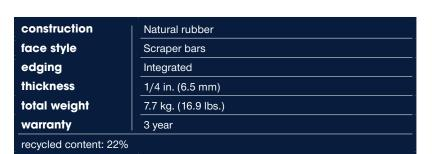
size	part code
3 ft. (0.9 m.) x 50 ft. (15.2 m.)	AST100300


Scraper Mat

LOW PROFILE RUBBER SCRAPER - GREAT FOR OUTDOOR USE

- Low maintenance.
- Little to no drying time needed.
- Durable.
- Easy to handle (lightweight).
- Medium to heavy traffic applications.








size	part code
3 ft. (0.9 m.) x 5 ft. (1.5 m.)	SLM220305



Light traffic matting is ideal for small offices, warehouses and retail locations as well as light-use entrances in large facilities.

For 100,000 or less users per year, these mats are less aggressive and less durable than matting solutions designed for heavier traffic.



Style-Point™



THE ELEGANT LOOK OF BERBER WITH MULTIDIRECTIONAL WIPER/SCRAPER EFFECTIVENESS

- Great for light to medium traffic areas.
- Composite face fibers work effectively together to scrape off debris and wick away moisture.
- Borders available.
- Traps fine to medium particles effectively.
- Easy to clean and maintain.







construction	Needlepunch loop pile, dual fibre
face style	Berber (hobnail)
face material	75% Polypropylene, 25% PET
backing	Vinyl
edging	Factory (add on available)
thickness	1/4 in. (6.5 mm.)
total weight	2.98 kg./sq. m. (0.61 lbs./sq. ft.)
warranty	1 year
recycled content: 5%	

size	part code
3 ft. (0.9 m.) x 4 ft. (1.2 m.)	STPCC0304
3 ft. (0.9 m.) x 5 ft. (1.5 m.)	STPCC0305
3 ft. (0.9 m.) x 6 ft. (1.8 m.)	STPCC0306
3 ft. (0.9 m.) x 10 ft. (3.0 m.)	STPCC0310
4 ft. (1.2 m.) x 6 ft. (1.8 m.)	STPCC0406
4 ft. (1.2 m.) x 8 ft. (2.4 m.)	STPCC0408
46: (40) 400: (00)	0.7.0.000 440
4 ft. (1.2 m.) x 10 ft. (3.0 m.)	STPCC0410
4 ft. (1.2 m.) x 10 ft. (3.0 m.)	part code
, , , , , ,	
rolls	part code
rolls 3 ft. (0.9 m.) Roll*/cut	part code STPCC0300
rolls 3 ft. (0.9 m.) Roll*/cut 4 ft. (1.2 m.) Roll*/cut	part code STPCC0300 STPCC0400 STPCC0600 +/- CC = Colour number

Herringbone



ADDS A DYNAMIC LOOK TO AN EXCELLENT WIPER/SCRAPER MAT

Great for light to medium traffic areas.



construction	Needlepunch loop pile, dual fibre
face style	Chevron
face material	75% Polypropylene, 25% PET
backing	Vinyl (PVC)
edging	Factory (add on available)
thickness	1/4 in. (6.5 mm.)
total weight	2.98 kg./sq. m. (0.61 lbs./sq. ft.)
warranty	1 year
recycled content: 5%	







size	part code
3 ft. (0.9 m.) x 4 ft. (1.2 m.)	HBNCC0304
3 ft. (0.9 m.) x 5 ft. (1.5 m.)	HBNCC0305
3 ft. (0.9 m.) x 6 ft. (1.8 m.)	HBNCC0306
3 ft. (0.9 m.) x 10 ft. (3.0 m.)	HBNCC0310
4 ft. (1.2 m.) x 6 ft. (1.8 m.)	HBNCC0406
4 ft. (1.2 m.) x 8 ft. (2.4 m.)	HBNCC0408
4 ft. (1.2 m.) x 10 ft. (3.0 m.)	HBNCC0410
rolls	part code
3 ft. (0.9 m.) Roll*/cut	HBNCC0300
4 ft. (1.2 m.) Roll*/cut	HBNCC0400
6 ft. (1.8 m.) Roll*/cut	HBNCC0600
*Roll length 60 ft. (18.2 m) +/- CC = Colour number (Custom sizes and edging program available)	

Twin Rib

NEEDLEPUNCH TOUGHNESS WITH A CLASSIC LINEAR RIB DESIGN

Great for light to medium traffic areas.









size	part code
3 ft. (0.9 m.) x 4 ft. (1.2 m.)	TWRCC0304
3 ft. (0.9 m.) x 5 ft. (1.5 m.)	TWRCC0305
3 ft. (0.9 m.) x 6 ft. (1.8 m.)	TWRCC0306
3 ft. (0.9 m.) x 10 ft. (3.0 m.)	TWRCC0310
4 ft. (1.2 m.) x 6 ft. (1.8 m.)	TWRCC0406
4 ft. (1.2 m.) x 8 ft. (2.4 m.)	TWRCC0408
4 ft. (1.2 m.) x 10 ft. (3.0 m.)	TWRCC0410
rolls	part code
3 ft. (0.9 m.) Roll*/cut	TWRCC0300
4 ft. (1.2 m.) Roll*/cut	TWRCC0400
6 ft. (1.8 m.) Roll*/cut	TWRCC0600
*Roll length 60 ft. (18.2 m.) +/- CC = Colour number (Custom sizes and edging program available)	



Poly-Tuft™

SOLID VALUE IN A CUT PILE WIPER MAT, EXCELLENT YEAR-ROUND

- Borders available.
- Great for areas where door clearance is a concern.
- Traps fine particles effectively.
- Easy to clean and maintain.
- Cost effective.













size	part code
2 ft. (0.6 m.) x 3 ft. (0.9 m.)	PTFCC0203
3 ft. (0.9 m.) x 4 ft. (1.2 m.)	PTFCC0304
3 ft. (0.9 m.) x 5 ft. (1.5 m.)	PTFCC0305
3 ft. (0.9 m.) x 6 ft. (1.8 m.)	PTFCC0306
3 ft. (0.9 m.) x 10 ft. (3.0 m.)	PTFCC0310
4 ft. (1.2 m.) x 6 ft. (1.8 m.)	PTFCC0406
4 ft. (1.2 m.) x 8 ft. (2.4 m.)	PTFCC0408
4 ft. (1.2 m.) x 10 ft. (3.0 m.)	PTFCC0410
rolls	part code
3 ft. (0.9 m.) Roll*/cut	PTFCC0300
4 ft. (1.2 m.) Roll*/cut	PTFCC0400
6 ft. (1.8 m.) Roll*/cut	PTFCC0600
*Roll length 60 ft. (18.2 m.) +/- (Custom sizes and edging prog	



The descriptions for each product in this catalogue are based on information provided by manufacturers and, to our knowledge, are accurate and factual at the time of printing. There may be some minor variations between the pictures in the catalogue and the products sold.



edmonton	vancouver	toronto
18120 109 Ave. NW Edmonton, AB T5S 2K2	Unit 512 19100 Airport Way Pitt Meadows, BC V3Y 0E2	45 Armthorpe Road Brampton, Ontario L6T 5M4
T : 780.466.2084 F : 780.468.9104	T : 604.465.4467 F : 604.465.4400	T : 905.793.1084 F : 905.793.8504

inquiries@edgewoodgroup.ca canada-wide toll free: 1.800.668.1776